

Systemat and SystematART





Training content

- 1. Systemat in general
- 2. Systemat
- 3. SystematART
- 4. OneLine
- 5. Open Discussion & Questions

1. Systemat in general





Two product lines for every taste





systemat Our product line with handles

systematART Our handleless product line





Key messages:

- 1) Design box 3 design box colors
- 2) Visible side concept
- 3) Lacquer expertise 190 RAL and 1950 NCS colors available
- 4) Technique Metro Box as standard and innovative SLD drawer

Systemat in general



Box



2077 crystal white KA/KI/KK



2022 light grey KA/KI/KK




2059 titanium KA/KI/KK

KK = box edge KI = box inside KA = box outside

- Material thickness
 - 16mm (5/8") for sides
 - 19mm (3/4") for shelves



Visible box sides



Visible sidesvisible sides choice inlacquer:6055lacquer PerfectSense®2130/2135satin lacquer:5035/5045/6000veneered:6023/6080/6082high gloss lacquer:4030

- Instead of box sides, visible box sides can be adapted in the front color.
- The visible box side front edge is the same color as the visible side.
- Please note: Visible box sides are not available for cabinets in 24" box depth.



RAL & NCS Colors

Program AV6000/ AV6055/ AV5035/ AV5045 + available surroundings

Colors

RAL Classic swatch book (190 colors, except pearl- and luminous paint) 1950 NCS colors

Special lacquering according to the RAL/NCS-colour system - Please specify range and RAL/NCS-no.									
AV 6000 PG 3	AV 5035 PG 4	AV 5045 PG 4	AV 6055 PG 5						
RAL (A 972 / V 972)	RAL (A 974)	RAL (A 979 / V 979)	RAL (A 978 / V 978)						
NCS (A 934 / V 934)	NCS (A 936)	NCS (A 946 / V 946)	NCS (A 944 / V 944)						

Surcharge

Surcharge per color starting from one piece/front - MP-RAL/NCS \$679.70 (net price)

Order head data

Definition of the program "RAL" or "NCS" in the relevant front range

Color combinations

Per article only one RAL/NCS code is possible

Longer lead time 15 days





Technique

Metro

- 16mm (5/8") drawer boxes
- Maximum load capacity:
 - Drawers: 40 KG / 88, 18 lb
 - Pull-outs 30-60cm wide: 40 KG / 88,18 lb
 - Pull-outs 80-120cm wide: 70 KG / 154,32 lb





drawer without surcharge

Metro box R (72)



pull-out without sucharge

Metro Glas R, 0.31" thick (73) with Häcker Kitchens brand label (76)



Surcharge for pull-out Metro Glas MP-GLAS 34.90 \$ per pull-out

Metro Glas R LED, 0.31" thick (74) with Häcker Kitchen brand label (75)



Surcharge for pull-out Metro Glas R LED MP-AZLED 245.50 \$ per pull-out

The glass sides are provided with LED-lighting. There is no need to order the surcharge ME-GLAS additionally. Delivery without batteries.



Technique

SLD – Slim Line Drawer

- 8mm (5/16") drawer boxes
- Maximum load capacity:
 - Drawers: 40 KG / 88, 18 lb
 - Pull-outs 30-60cm wide: 40 KG / 88,18 lb
 - Pull-outs 80-120cm wide: 70 KG / 154,32 lb





Surcharge for drawer SLD compared to Metro MP-SSK 44.4 \$ pro drawer

SLD box (82)



Surcharge for pull-out SLD opposite Metro box MP-SBOX 44.4 \$ per pull-out

SLD Glas 0.31" thick (83) with Häcker Kitchens brand label (86)



Surcharge for pull-out SLD Glas opposite Metro box MP-SAZGLAS 79.20 \$ per pull-out

SLD Glas LED, 8 mm thick (87)

/NEW/



Surcharge for pull-out SLD Glas LED MP-SAZGLASLED 289.80 \$ per pull-out

Not available for internal pull-outs The glass sides are provided with LED-lighting. There is no need to order the surcharge ME-GLAS additionally. Delivery without batteries.







Technique

- Finish interior equipment: titanium
 - Corner base cabinet with swivel shelves LeMans
 - Base cabinet with cooking AGENT and soft-closing system
 - Base cabinet with internal drawer and removable bottle basket
 - Tall pantry cabinet with tandem swivel pull-out
 - And more....





Quality

- Hinges with integrated damping
 - Quick installation, no tools required
- All hinges are supplied with soft closing
 - Soft closing from a closing angle of 35°
 - Opening angle 110°
- Shelves are always 19mm (3/4") thick
 - Metal shelf supports come with safety pin (only towards the front)
- Full metal hanging rail
- 3-way adjustment from the interior
- Safe and robust (50kg/m² / 110.23lb/10.76sqft bearing area (shelves)









2. Systemat

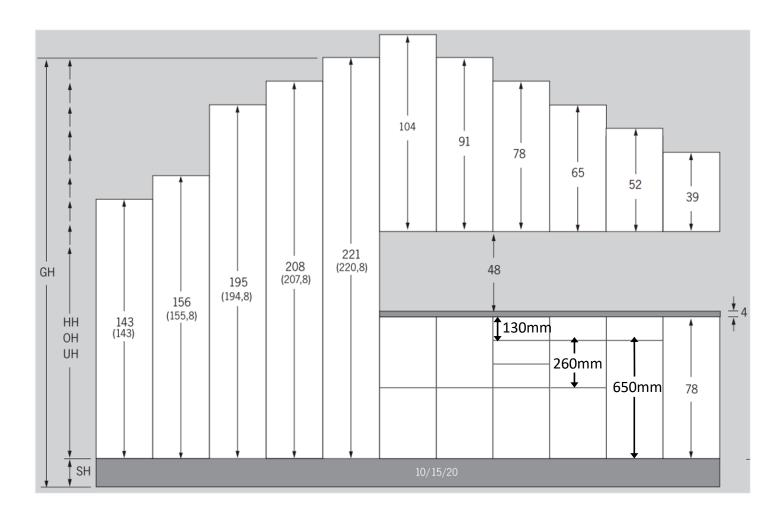




Systemat standard heights



- systemat standard base cabinet height 78 cm (30.71")
- 13cm (5") grid (front 126mm + 4mm front gap = 130mm)



Base cabinets: 78 cm = 30.71"

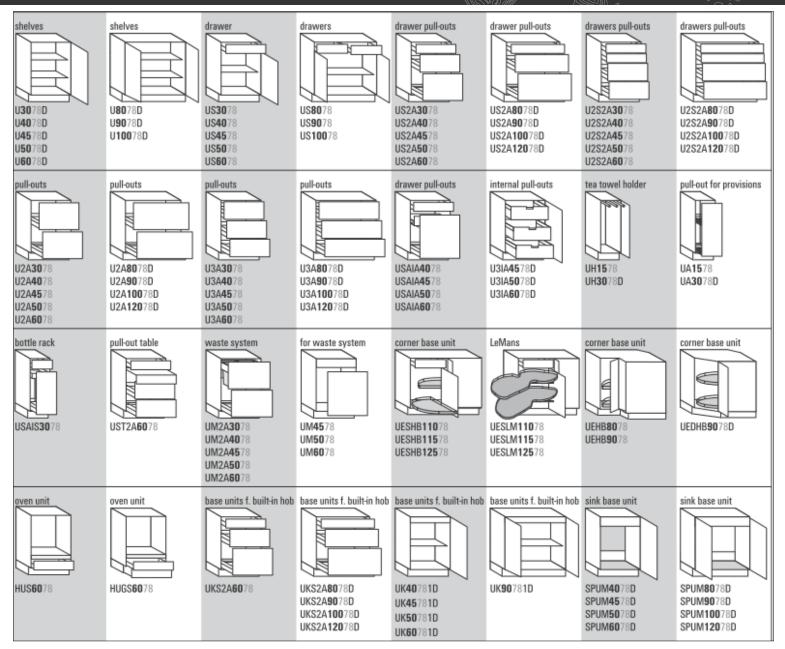
Tall cabinets: 143 cm = 56.3" 156 cm = 61.42" 195 cm = 76.77" 208 cm = 81.89" 221 cm = 87"

Wall cabinets: 39 cm = 15.35" 52 cm = 20.47" 65 cm = 25.59" 78 cm = 30.71" 91 cm = 35.83" 104cm = 40.95"

GH = Total height incl. plinth height HH = Tall unit height OH = Wall unit height UH = Base unit height SH = Plinth height

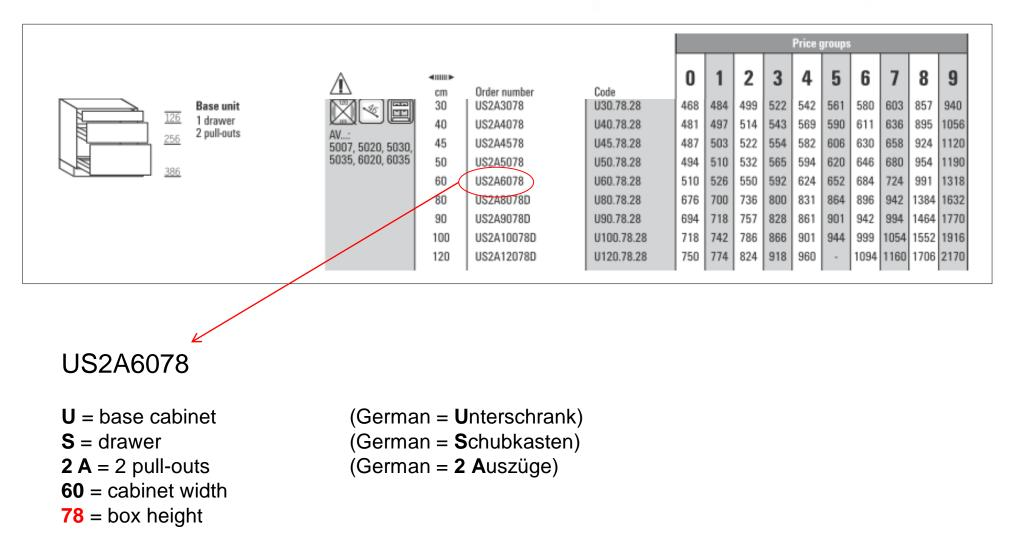
Article overview base cabinets Systemat





Explanation order number





 \rightarrow in systemat the box height is part of the order number!

3. SystematART

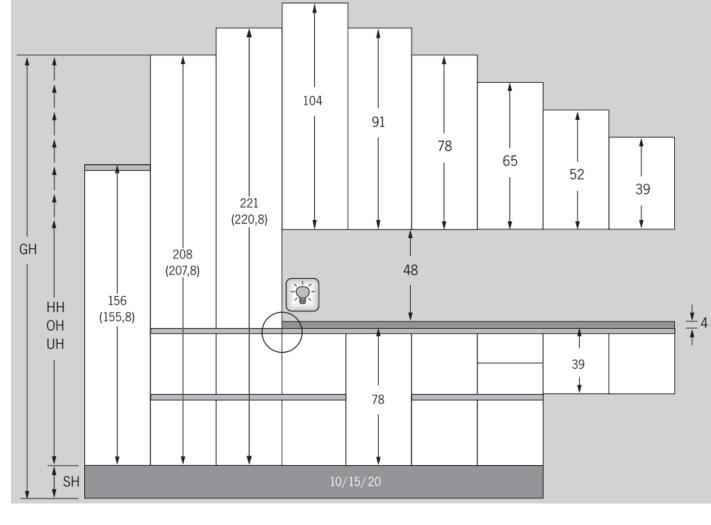








• systematART standard base cabinet height 78 cm (30.71")



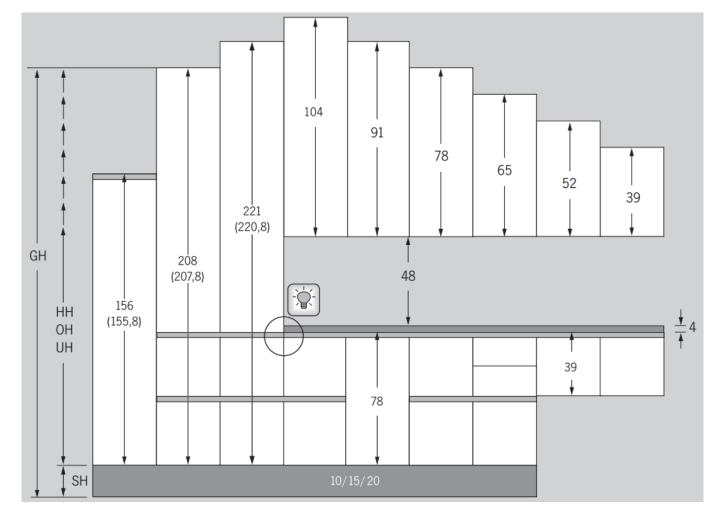
Base cabinets: 78 cm = 30.71" 39 cm = 15.35"

Tall (horizontal): 156 cm = 61.42" 208 cm = 81.89" 221 cm = 87"

Wall cabinets: 39 cm = 15.35" 52 cm = 20.47" 65 cm = 25.59" 78 cm = 30.71" 91 cm = 35.83" 104cm = 40.95"



- If the base cabinets are planned next to the tall cabinets, small seam will be visible at the transition of the L-profile of the base cabinets to the C-profile of the tall cabinets
 - side panel needs to be planned next to the base units if this is not desired.



systematART: clean and modern design

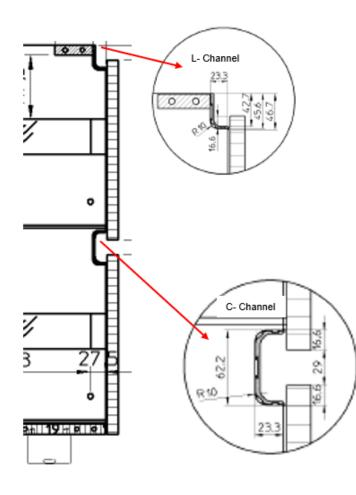


- Handle is replaced by a **channel handle**
- Channel handle is located in the box
- Cabinet can be opened by grabbing the upper end of the door or drawer panel

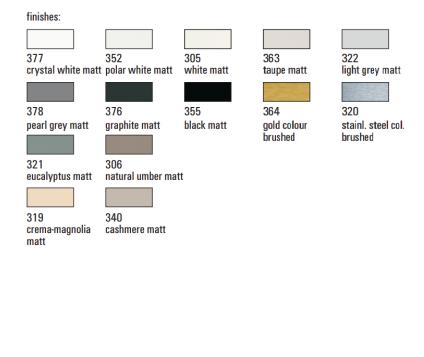




• Base cabinets with horizontal channel handle available in 14 different finishes











• Tall cabinets with horizontal or vertical channel handle available in 14 different finishes



systematART: clean and modern design



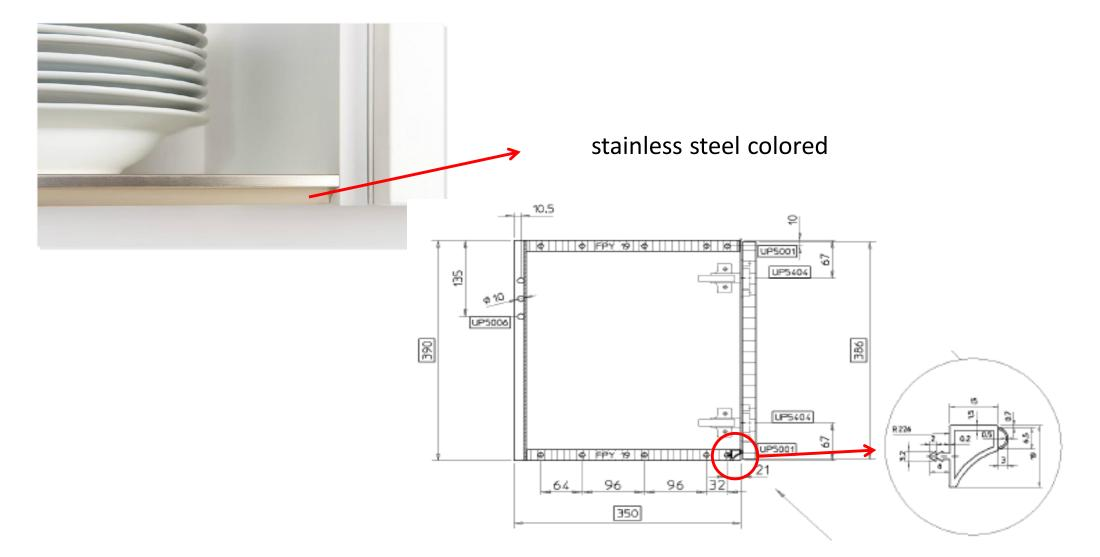
• Different vertical channel handles



systematART: clean and modern design




• Wall cabinets have a bottom shelf with an integrated profile



Article overview base cabinets SystematART





Explanation order number



					Price groups GL									
	Â	∢IIIII► cm	Order number	Code	0	1	2	3	4	5	6	7	8	9
Base unit		30	VU2SA3078	VU30.78.63	520	536	555	585		-	627	647	848	921
179 2 drawers 179 1 pull-out		40	VU2SA4078	VU40.78.63	544	560	581	615	.	-	666	692	912	1053
179 1 pull-out		45	VU2SA4578	VU45.78.63	558	575	596	632	·	-	693	722	955	1126
361		50	VU2SA5078	VU50.78.63	570	587	611	647	·		719	749	995	1194
		60	VU2SA6078	VU60.78.63	598	617	644	690	·		780	814	1084	1362
		80	VU2SA8078D	VU80.78.63	751	778	810	870	·		963	1005	1406	1710
		90	VU2SA9078D	VU90.78.63	781	808	842	910	·	-	1015	1058	1476	1830
		100	VU2SA10078D	VU100.78.63	816	844	883	956	·	-	1080	1128	1566	1982
		120	VU2SA12078D	VU120.78.63	874	904	946	1032	·	-	1162	1224	1720	2282
∠ VU2SA6078														
 V = handle less U = base cabinet 2S = drawers A = pull-out 60 = cabinet width 	(German = U nter (German = 2 S ch (German = A usz	nubkä	,											

78 = box height

 \rightarrow For handleless cabinets in systemat add V.

4. oneLine





SystematART - oneLine



In addition to systematART, we also offer **oneLine**. The middle C-shaped channel handle is removed.

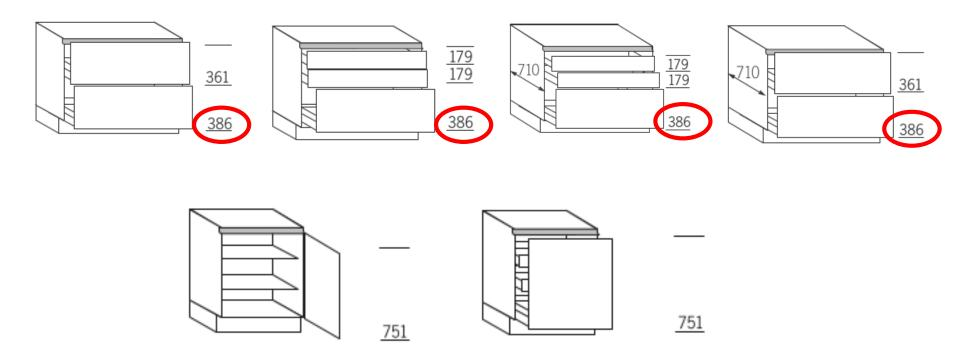
All drawers and pull-outs that cannot be opened by the L-bar, are automatically equipped with Tipmatic Softclose. The system is already included in the cabinet price.





The front height of the bottom drawer is 386mm (as in Systemat).

The **oneLine** base cabinets can be perfectly combined with ART base cabinets that either have a **hinged door** or a **pull-out** in 751mm front height.



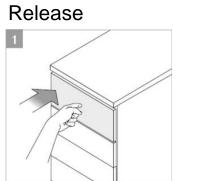
Tipmatic Softclose

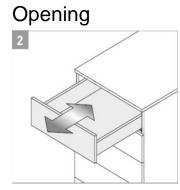


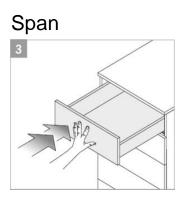


Tipmatic Softclose (MP-TMSC)

- for drawers and pull-outs
- factory-mounted mechanic opening assistance









SystematART - oneLine

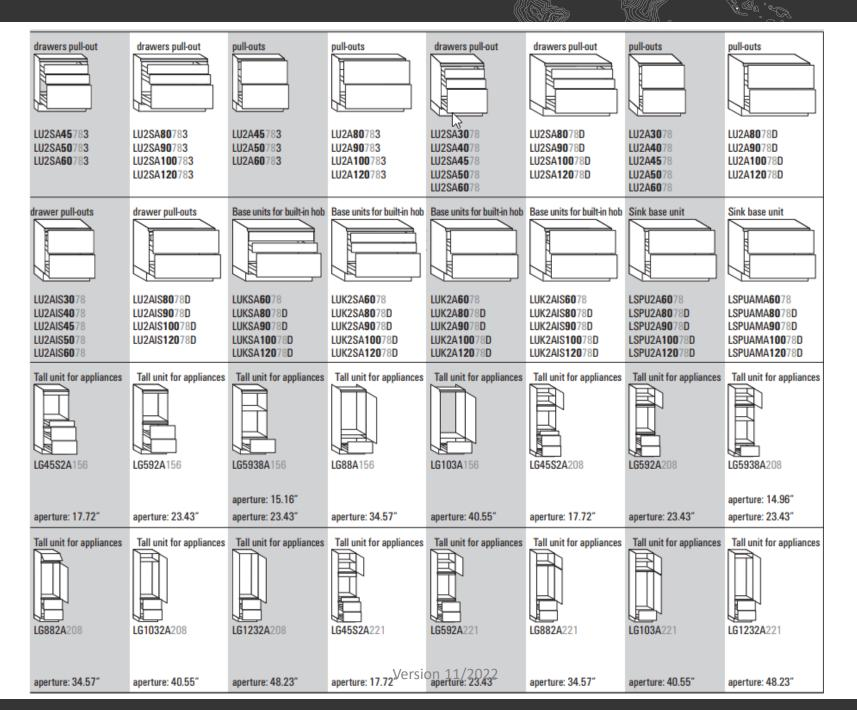


OneLine also available for tall cabinets with horizontal channel handle



Article overview base cabinets oneLine





Explanation order number



Page V2/6

					Price groups GL									
	Â	<			0	1	2	3	4	5	6	7	8	9
			Order number	Code										
Base unit	5"	11.81	LU2SA3078	LU30.78.63	816	834	860	896	-	938	974	1010	1046	1213
179 carcase depth 22.0		15.75	LU2SA4078	LU40.78.63	847	866	893	935	-	988	1024	1061	1100	1281
1 drawer		17.72	LU2SA4578	LU45.78.63	865	883	912	960	-	1024	1060	1100	1140	1334
386 with Tipmatic Sof	AV 6055 GL	19.69	LU2SA5078	LU50.78.63	881	902	931	983	-	1059	1096	1137	1180	1388
with Tipmatic Sof	tclose	23.62	LU2SA6078	LU60.78.63	912	934	974	1039	-	1121	1174	1219	1275	1534
		31.50	LU2SA8078D	LU80.78.63		1127			-			1463		
		35.43	LU2SA9078D	LU90.78.63	1139	1166	1228	1321	-	1417	1476	1534	1595	2003
		39.37	LU2SA10078D	LU100.78.63		1209			-	1489		1612		
		47.24	LU2SA12078D	LU120.78.63	1254	1286	1362	1489	-	-	1684	1755	1828	2325
LU2SA6078 L = oneLine U = base cabinet 2S = drawers A = pull-out 60 = cabinet width 78 = box height L = oneLine (German = Unterschrank) (German = 2 Schubkästen) (German = Auszug)														



Open discussion & questions





Thank you for your attention

