


Molding & Panels





Training content

- 1. Molding
- 2. Fillers
- 3. Panels
- 4. Open Discussion & Questions






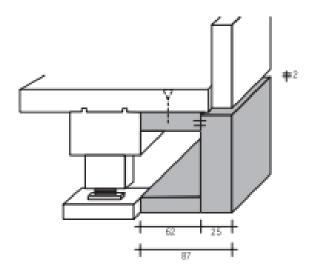




- Synthetic toe-kick feet, height can be adjusted +/-2cm (3/4")
- All toe-kick panels are equipped with a sealing profile on the bottom
- Secured with a clip to hold panel in place
- Removable and easy to install
- Panel flush with front available (SF10, not free of charge)
- Price determined per 10cm/3.94"







Version 10/2022



Available in:

- Shiny + matt laminate (KG, KU)
 (free of charge up to a height of 20cm/7.87")
- High pressure laminate (PU,ED)
- High gloss lacquer (LD)
- Matt lacquer (LM, LMD)
- Ash effect lacquer (LA)
- Veneer (FU, FB)
- Metal



Available in:

laminate (KU) (max. length 520 cm) 224 black 239 black steel 340 cashmere 228 cognac vintage oak effect 219 crema-magnolia 077 crystal white 331 dark pine effect 376 graphite 337 grey pine effect	
022 light grey 325 light pine effect 233 natural vintage oak effect	
243 oxide 078 pearl grey	
052 polar white 292 putty concrete black 381 putty concrete graphite 314 putty concrete opal grey 312 putty concrete pearl grey 008 silk grey oak effect 024 stainless steel col.	
189 summer oak effect 176 taupe	

030 Wallut effect
038 white
shiny laminate (KG)
(max. length 270 cm)
221 black
345 cashmere
221 black 345 cashmere 269 crema-magnolia
294 crystal white
206 graphite
237 light grey
229 pearl grey
229 pearl grey 209 polar white
359 taupe
202 white
HPL (ED)
(max. length 360 cm) 280 mirror optic (max. 260 cm)
190 stainless steel effect
100 010111000
laminate (PU)

(max. length 400 cm) 270 stainless steel col.

058 walnut effect

UV sa	atin lacquer (LMD)
rene	Clocilee
(max.	length 276 cm)
512	black
588	black fine oak effect
578	black velvet oak effect cashmere
5//	cashmere
53/	crema-magnolia
507	crystal white
587	dark walnut effect
576	graphite graphite velvet oak effect
566	grapilite vervet oak effect
570	greige velvet oak effect light fine oak effect
565	light grey
585	natural fine oak effect
	natural walnut effect
510	pearl grey
	polar white
	taupe
508	white
000	

126 light grey
200 pearl grey
179 polar white
195 taupe
186 white

veneered embossed (FU)
(max. length 256 cm)
409 reclaimed wood
408 smoked oak
407 volcano oak

veneered brushed (FB)
(max. length 290 cm)
428 black oak
433 elegant oak
434 elegant walnut
472 larch
466 mocha vintage oak
470 natural wild oak
471 nougat wild oak
465 sherry vintage oak
473 walnut



Water resistant toe-kick panels

- Laminate stainless steel colored (270), polyurethane foam board
- Aluminium stainless steel effect, slats toe-kick panel (SOL1)





Version 10/2022



Ceiling Filler (DE29)

- Available in same finishes as toe-kick (SO1)
- Flush with box, not with front!
- Price determined per 10cm/3.94" and height:
 - 6cm 10cm / 2.36" 3.94"
 - 11cm 15cm / 4.33" 5.91"
 - 16cm 29cm / 6.3" 11.42"

laminate (KU) (max. length 520 cm) 224 black 239 black steel 340 cashmere 228 cognac vintage oak effect 219 crema-magnolia 077 crystal white 331 dark pine effect 337 graphite 337 graphite 337 grey pine effect 022 light grey 325 light pine effect 233 natural vintage oak effect 243 oxide 078 pearl grey 052 polar white 292 putty concrete black 381 putty concrete pearl grey 052 polar white 292 putty concrete pearl grey 053 putty concrete pearl grey 054 putty concrete pearl grey 055 silk grey oak effect 026 graphite 037 light grey 039 polar white 039 crema-mag 037 light grey 039 crema-mag 037 light grey 039 crema-mag 037 light grey 039 pearl grey 039 crema-mag 037 light grey 039 crema-mag 037 light grey 039 crema-mag 037 light grey 039 crema-mag 039 crema-mag 0310 graphite 037 light grey 039 crema-mag 037 light grey 039 crema-mag 030 graphite 037 light grey 039 crema-mag 030 graphite 037 light grey 039 crema-mag 037 light grey 039 crema-mag 037 light grey 039 crema-mag 034 crystal wh 036 graphite 037 light grey 039 crema-mag 037 light grey 039 crema-mag 034 crystal wh 036 graphite 037 light grey 039 crema-mag 034 crystal wh 036 graphite 037 light grey 039 crema-mag 034 crystal wh 036 graphite 037 light grey 039 crema-mag 034 crystal wh 036 graphite 037 light grey 039 crema-mag 034 crystal wh 036 graphite 037 light grey 039 crema-mag 034 crystal wh 036 graphite 037 light grey 039 crema-mag 034 crystal wh 036 graphite 037 light grey 039 crema-mag 034 crystal wh 036 graphite 037 light grey 039 crema-mag 037 light grey 039 crystal wh 036 graphite 037 light grey 039 crema-mag 037 light grey 040 crystal wh 060 graphite 037 light grey 040 graphite 037 light grey 050 graphite 037 light grey 040 graphite 040 gra	(KG) 962 ash effect according to NCCS-no 973 ash effect according to RAL-no. 071 ash effect agate blue 079 ash effect black 083 ash effect cashmere 225 ash effect crema-magnolia 048 ash effect crystal white 607 ash effect graphite 110 ash effect graphite 110 ash effect light grey 606 ash effect natural umber 105 ash effect pastel green 094 ash effect pastel green 094 ash effect taupe 106 ash effect tupe 107 ash effect welvet blue 0 cm) 0 cm) 0 cm ost	512 black 588 black fine oak effect 578 black velvet oak effect 577 cashmere	satin lacquer (LM) (max. length 260 cm) 961 according to NCS-no. 972 according to RAL-no. 299 black 289 cashmere 236 crema-magnolia 222 crystal white 603 eucalyptus 338 graphite 504 greige 548 light grey 601 natural umber 285 pearl grey 288 polar white 231 taupe 235 velvet blue 291 white UV high gloss lacquer (LD) PerfectSense® (max. length 260 cm) 247 cashmere 197 crema-magnolia 183 crystal white 127 graphite	126 light grey 200 pearl grey 179 polar white 195 taupe 186 white veneered embossed (FU) (max. length 256 cm) 409 reclaimed wood 408 smoked oak 407 volcano oak veneered brushed (FB) (max. length 290 cm) 428 black oak 433 elegant oak 434 elegant walnut 472 larch 466 mocha vintage oak 470 natural wild oak 471 nougat wild oak 465 sherry vintage oak 473 walnut
--	--	---	---	--



Crown Molding

- Three different kinds of crown molding
- Max length 360cm/142"
- Can be ordered to size or in standard length 360cm/142" to be cut on site
- Height not customizable



KP74, 32mm/1.6"



KP60, 93.5mm/3.7"

effect lacquer (LA) KP64/LI59

973	ash effect according to RAL-no
071	ash effect agate blue
079	ash effect black
083	ash effect cashmere
225	ash effect crema-magnolia

048 ash effect crystal white 607 ash effect eukalyptus 040 ash effect graphite

110 ash effect greige
061 ash effect light grey
606 ash effect natural umber

105 ash effect natural umber 105 ash effect pastel green 094 ash effect pearl grey

962 ash eff. according to NCS-no. 182 ash effect taupe 973 ash effect according to RAL-no. 106 ash effect velvet blue 071 ash effect agate blue 084 ash effect white

satin lacquer (LM) ia KP74/LI74

961 according to NCS-no. 972 according to RAL-no. 299 black

299 black 289 cashmere 236 crema-magnolia 222 crystal white 603 eucalyptus 504 greige 548 light grey 601 natural umber 285 pearl grey 288 polar white 231 taupe 235 velvet blue

291 white

satin lacquer (LM) KP64/LI41

961 according to NCS-no. 972 according to RAL-no. 299 black

299 black 289 cashmere

236 crema-magnolia 222 crystal white

603 eucalyptus 338 graphite 504 greige

548 light grey 601 natural umber

285 pearl grey 231 taupe

235 velvet blue

high gloss lacquer (LH) KP74/LI74

KP60/LI59 114 white

155 black

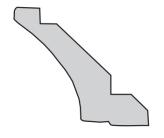
145 cashmere 543 crema-magnolia

298 crystal white

112 graphite 111 light grey

148 pearl grey 113 polar white

172 taupe 519 velvet blue 114 white

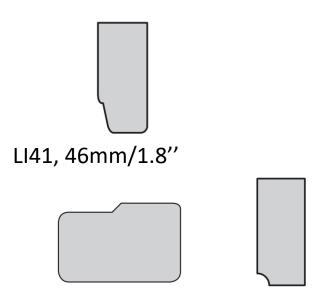


KP64, 90mm/3.5"



Light Rail

- Three different kinds of light rail
- Max length 360cm/142"
- Can be ordered to size or in standard length 360cm/142" to be cut on site
- Height not customizable



LI74, 32mm/1.6"

effect lacquer (LA) KP64/LI59

040 ash effect graphite

ffect taupe ffect velvet blue
ffect white
uer (LM)
4
ding to NCS-no.
ding to RAL-no.

ugiioiiu	NI / T/ LI/ T				
vhite	961	according to NCS-no			
us	972	according to RAL-no			
	299	black			
	289	cashmere			
.,	236	croma-mannolia			

110 ash effect greige 061 ash effect light grey 236 crema-magnolia 222 crystal white 606 ash effect natural umber 603 eucalyptus 105 ash effect pastel green 338 graphite 094 ash effect pearl grey

504 greige 548 light grey 601 natural umber 285 pearl grey 288 polar white

231 taupe 235 velvet blue 291 white

satin lacquer (LM) KP64/LI41

961 according to NCS-no. 972 according to RAL-no. 299 black 289 cashmere 236 crema-magnolia

222 crystal white 603 eucalyptus 338 graphite

504 greige 548 light grey 601 natural umber 285 pearl grey

231 taupe 235 velvet blue 291 white

high gloss lacquer (LH) KP74/LI74

155 black 145 cashmere 543 crema-magnolia 298 crystal white 112 graphite 111 light grey 148 pearl grey 113 polar white

172 taupe

519 velvet blue 114 white

KP60/LI59 114 white

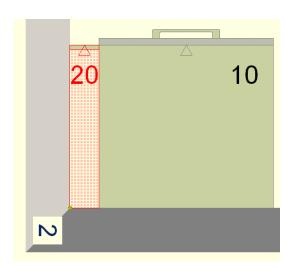


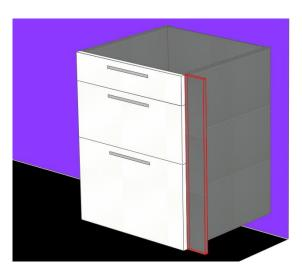




Box Filler

- Positioned flush with box
- → only available in box colors
- Supplied in 10cm steps (3.9", 7.8", 11.7") and then trimmed on site
- UPK1078

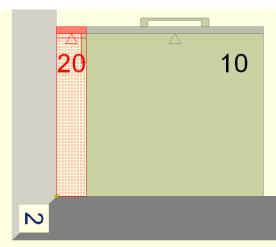


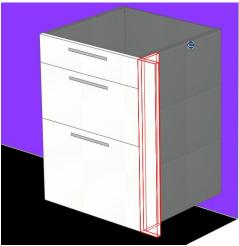




Front Filler

- Positioned flush with front
- → available in all door styles and colors
- Can be compared to a filler overlay
- Supplied in 5cm (1 15/16") steps (max width 9 13/16") and then trimmed on site
- Glass, ceramic and stone veneer fillers cannot be trimmed on site, min. width is 50mm (1 15/16")
- Corner fillers only available as front fillers
- UPF578

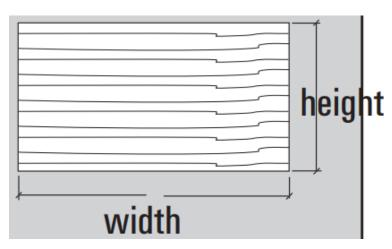


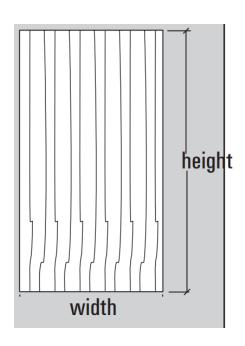




NV50 (vertical grain) / NV54 (horizontal grain)

- Generally used as backsplash
- All edges are finished
- Available in almost all front colors/finishes (except for AV5090/5095 glass, AV8000 ceramic and AV7030 stone)
- Also available in some countertop finishes
- Available in 16mm (5/8") thickness
- Also available in 25mm (1") as standard panel in max sizes

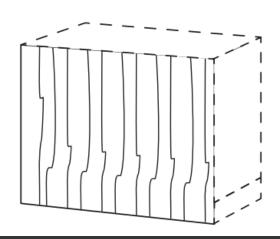


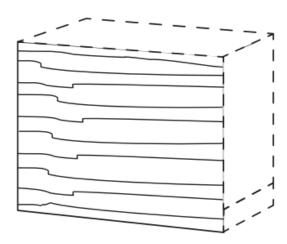




RW50 (vertical grain) / RW54 (horizontal grain)

- Generally used as back panel for island solutions
- All edges are finished
- Available in almost all front colors/finishes (except for AV5090/5095 glass, AV8000 ceramic and AV7030 stone)
- Also available in some countertop finishes
- Only available in 16mm (5/8") thickness
- Supplied with protective synthetic channel on the bottom







Side Panels (W.../WB...)

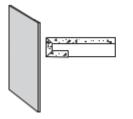
- W = box height excluding toe-kick
- WB = full height, comes with protective channel for bottom
- Four available thicknesses: 10mm (3/8", limited colors), 16mm (5/8"), 25mm (1"), 50mm (2", limited colors)
- All edges are finished
- Used when box or visible sides are not available in front color
- Also available in some countertop finishes
- Not available for AV5090/5095 glass,
 AV8000 ceramic and AV7030 stone veneer





Side Panels for AV5090/5095/8000/7030

- AV5090 (glossy glass): high gloss lacquer
- AV5095 (matt glass): matt lacquer
- AV8000: regular side panel in different color, stone side panels in front finish or Systemat ART front gable end made of front material
- AV7030: regular side panel in different color (mostly black because edges of front are black) or Systemat ART front gable end made of front material



Stone side panel 1.6 cm, 2 cm, 2.5 cm thick
39 - 113 cm high
finished on one side
interior side finished on one
side by 100 mm
edges with mitered edge
cut

to be fitted on carcase side always each full-height



1.6 cm and 2 cm only Surface ceramic

1.6 cm thick		
up to 65 cm deep	1.6	GSE165113
66-90 cm deep	1.6	GSE190113
91-130 cm deep	1.6	GSE1120113
2 cm thick		
up to 65 cm deep	2.0	GSE365113
66-90 cm deep	2.0	GSE390113
91-130 cm deep	2.0	GSE3120113
2.5 cm thick		
up to 65 cm deep	2.5	GSE265113
66-90 cm deep	2.5	GSE290113
91-130 cm deep	2.5	GSE2120113
	l l	ı



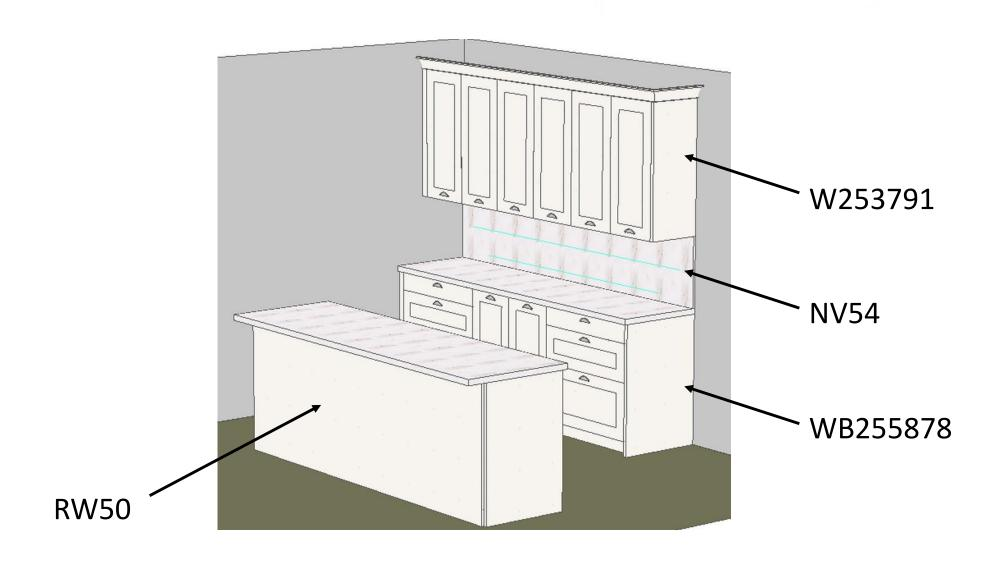




Panels (W.../WB.../NV50/NV54/RW50/RW54)

laminate (KU)	mm 10 16 25 50	shiny laminate (KG)	mm 10 16 25 50	satin lacquer (LM)	mm 10 16 25 50	UV high gloss lacquer (LD)	mm 10 16 25 50
570 alpine oak effect		221 black		961 according to NCS-no.		PerfectSense®	1.91.91.91
364 arizona pine effect		345 cashmere		972 according to RAL-no.			. .
568 basalt brown		269 crema-magnolia		299 black		247 cashmere	
239 black steel		294 crystal white		289 cashmere		197 crema-magnolia	
188 black ultra matt		206 graphita		236 crema-magnolia		183 crystal white	• •
130 brushed steel		206 graphite 237 light grey		222 crystal white		127 graphite 126 light grey	• •
340 cashmere		229 pearl grey		603 eucalyptus		126 light grey	• •
329 cashmere ultra matt		209 polar white		338 graphite		200 pearl grey	• •
228 cognac vintage oak effect		359 taupe		504 greige		179 polar white	• • •
219 crema-magnolia		202 white		548 light grey		195 taupe	
220 crema-magnolia ultra matt		202 Willie	1 1515151	601 natural umber		186 white	• •
077 crystal white		HPL (SC)		285 pearl grey			
265 crystal white ultra matt		563 crystal white		288 polar white			
331 dark pine effect		166 polar white		231 taupe		high place learner (LU)	
376 graphite		187 taupe		235 velvet blue		high gloss lacquer (LH) 155 black	
322 graphite ultra matt		132 white		291 white		145 cashmere	
279 grey limestone		132 Willte		231 White	1-1-1-1-1		
049 grey oak grain-cut timber effect		effect lacquer (LA)		veneered brushed (FB)		543 crema-magnolia	
337 grey pine effect		962 ash effect according to NCS-no.		428 black oak		298 crystal white	- - - -
022 light grey		973 ash effect according to NGS-10.		433 elegant oak		346 gold bronze-metallic	
123 light grey ultra matt		071 ash effect agate blue		472 larch		112 graphite 111 light grey	
272 light moon stone		079 ash effect black		466 mocha vintage oak		111 light grey	
325 light pine effect		083 ash effect cashmere		470 natural wild oak		148 pearl grey	
258 light summer oak effect		225 ash effect crema-magnolia		470 natural wild oak		113 polar white	
567 marble anthracite		048 ash effect crystal white		465 sherry vintage oak		172 taupe	
018 mountain oak effect		607 ash effect eucalyptus		473 walnut		114 white	• • • •
027 natural butcherblock effect		040 ash effect graphite		473 Walliut 434 elegant walnut			
026 natural oak grain-cut timber effect		110 ash effect greige		434 elegani waniui	1,1,1,1,1		
233 natural vintage oak effect		061 ash effect light grey		veneered embossed (FP)			
181 ontario oak effect		606 ash effect natural umber		409 reclaimed wood		• = available	
243 oxide		105 ash effect pastel green		408 smoked oak		• = avaliable	
078 pearl grey		094 ash effect pearl grey		407 volcano oak			
330 pearl grey ultra matt		182 ash effect taupe		407 VUICAIIU UAK	1,1,1,1,1		
052 polar white		106 ash effect velvet blue		lacquer shiny metallic (FP)			
388 polar white ultra matt		084 ash effect white	• • •		. . .		
292 putty concrete black		OOT USITETICE WINE		324 industrial steel			
381 putty concrete graphite		UV satin lacquer (LMD)		(max 240 x 80 cm)			
314 putty concrete opal grey		PerfectSense®					
312 putty concrete pearl grey		512 black	• •				
023 rustic butcherblock effect		588 black fine oak effect	• •				
008 silk grey oak effect		578 black velvet oak effect	• •				
024 stainless steel col.	- -	533 carrara white	• •				
189 summer oak effect		577 cashmere	• •				
246 summer oak silver-grey eff.		537 crema-magnolia	• •				
176 taupe		507 crystal white	• •				
363 taupe ultra matt		587 dark walnut effect	• •				
321 terra		511 graphite	• •				
205 vintage oak effect		576 graphite velvet oak effect	• •				
058 walnut effect		566 greige velvet oak effect	• •				
038 white		564 grey marble	• •				
310 white ultra matt		564 grey marble 579 light fine oak effect	• •				
		565 light grey	• •				
stainless steel (ED)		144 marble dark					
190 stainless steel effect	•	585 natural fine oak effect					
		586 natural walnut effect	• •				
		510 pearl grey	• •				
		500 polar white	• •				
		509 taupe	• •				
		508 white	• •				
					11111		







Open discussion & questions





Thank you for your attention

