

# Häcker Order confirmation



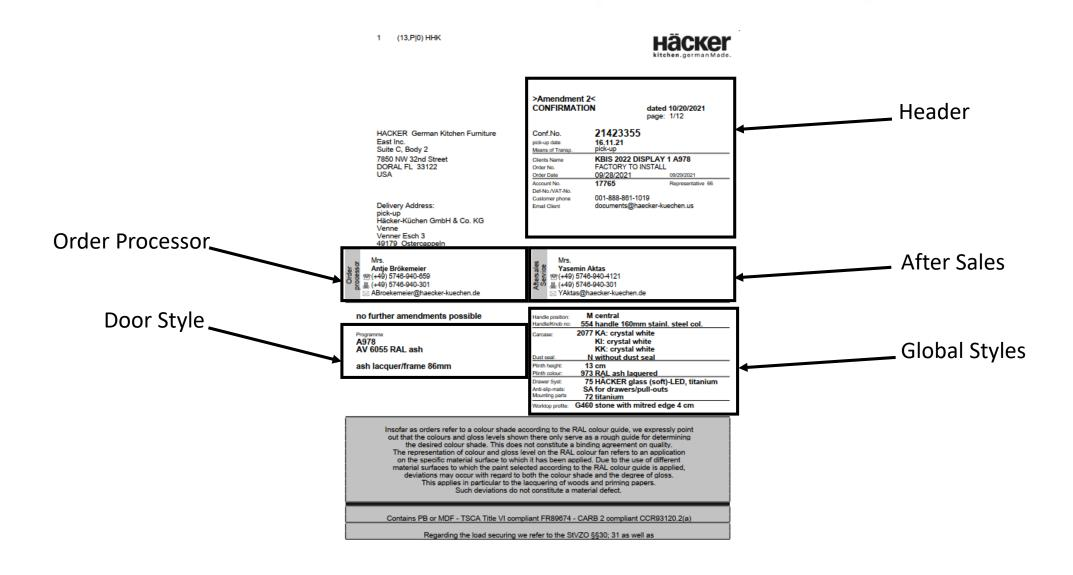


# Training content

- 1. Front page
- 2. Header
- 3. Order processor / After Sales
- 4. Door Style
- 5. Item List
- 6. Floorplan / Elevations

#### Front Page





Version 03/2022

### Header



>Amendment 2<	
CONFIRMATION	

dated 10/20/2021 page: 1/12

Conf.No.	21423355			
pick-up date	16.11.21			
Means of Transp.	pick-up			
Clients Name	KBIS 2022 DISPLAY 1 A978			
Order No.	FACTORY TO INSTALL			
Order Date	09/28/2021	09/29/2021		
Account No.	17765	Representative 66		
Def-No./VAT-No.				
Customer phone	001-888-861-1019			
Email Client	documents@haeck	er-kuechen.us		

The Header provides you with all **general information** about the kitchen order:

- Häcker confirmation number (21423355)
- Production calendar week
- Customer's name
- Account no.

### Order pocessor / After Sales





Order processor:

- Design question
- Re-order question
- Technical question

Aftersales:

• Reclamation question

To place an order:

-> sales@haecker-kuechen.us

Mrs. **Yasemin Aktas** ∰ (+49) 5746-940-4121 ∰ (+49) 5746-940-301 ⊠ YAktas@haecker-kuechen.de

### Door Style



Programme V673 1070 GL -putty con.look graphite-

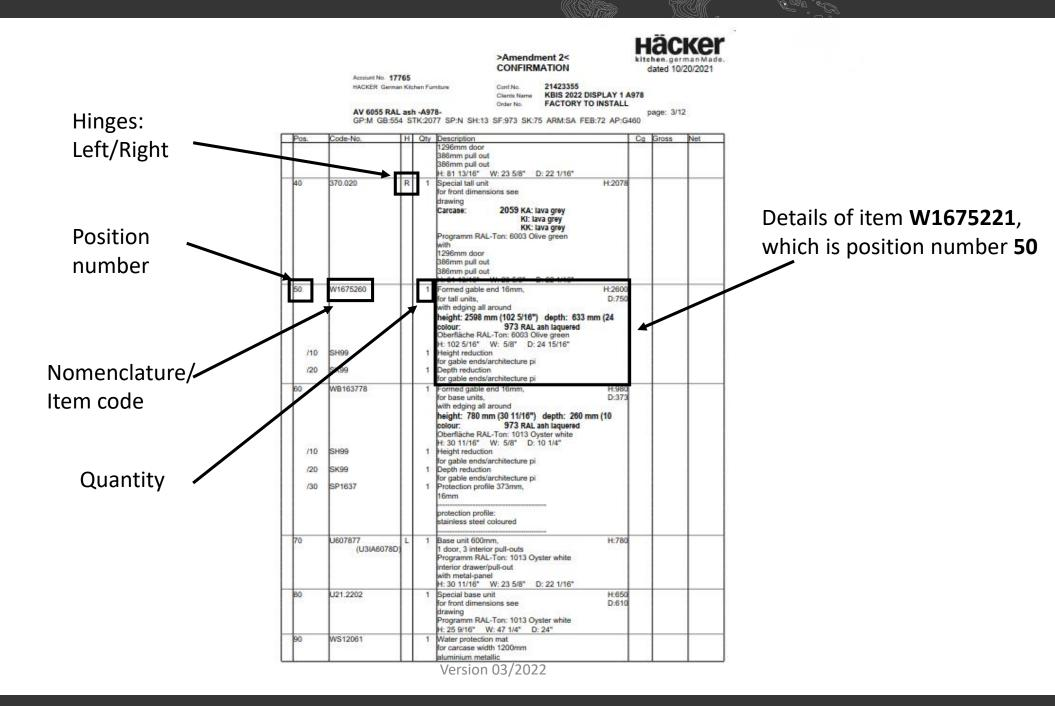
laminate structure/edg.laminate

AV1070: Front Style V673: Front color / code -> V= SystematArt (Handleless) -> A= Systemat GL: Handleless

Version 03/2022

#### Item List





#### Item List



	Account No. 177	65		>Amendment 2< CONFIRMATION		dated 10/2	nan Made.
	AV 6055 RAL GP:M GB:554	ash	-A978	Clients Name KBIS 2022 DISPLAY 1 A Order No. FACTORY TO INSTALL		page: 3/12	
Pas.	Code-No.	Н	Qty	Description	Cq	Gross	Net
k(34.672				1296mm door 386mm pull out 386mm pull out H- 81 13/16" W: 23 5/6" D: 22 1/16"			
0	370.020	R		Special tall unit H:2078 for front dimensions see drawing Carcase: 2059 KA: lava grey KI: lava grey KK: lava grey Programm RAL-Ton: 6003 Olive green with 1296mm door 386mm pull out 386mm pull out H: 61 13/16" W: 23 5/8" D: 22 1/16"			
50 /10 /20	W1675260 SH99 SK99		1	Formed gable end 16mm, H:2800 for tall units, D:750 with edging all around height: 2598 mm (102 5/16") depth: 633 mm (24 colour: 973 RAL ash taquered Oberfläche RAL-Ton: 8003 Olive green H: 102 5/16" W: 5/8" D: 24 15/16" Height reduction for gable ends/architecture pi Depth reduction for gable ends/architecture pi			
/10 /20 /30	WB163778 SH99 SK99 SP1637		1 1	Formed gable end 16mm, H1960 for base units, D:373 with edging all around height: 780 mm (30 11/16") depth: 260 mm (10 colour: 973 RAL ash laquered Deertläche RAL-Ton: 1013 Oyster white H: 30 11/16" W: 5/8" D: 10 1/4" Height reduction for gable ends/architecture pi Depth reduction for gable ends/architecture pi Protection profile 373mm, 18mm protection profile:			
70	U607877 (U3IA6078D)	L	1	stainless steel coloured Base unit 600mm, H:760 I door, 3 interior pull-outs Programm RAL-Ton: 1013 Oyster white			
				Interior drawer/pull-out with metal-panel H: 30 11/16" W: 23 5/8" D: 22 1/16"			
0	U21.2202		1	Special base unit H:650 for front dimensions see D:610			

rawine

Vater protection mat or carcase width 1200mm luminium metallic

WS12061

ogramm RAL-Ton: 1013 Oyster white 25 9/16" W: 47 1/4" D: 24" HÄCKOR

- Position number 50 (main item) contains two sub-positions: 50/10 & 50/20
- These items (50/10&50/20) are a component part to the main item (Pos.50)
- 50/10: Height reduction
- 50/20: Depth reduction

#### Item List



Account No. 17765 HACKER German Kitchen Fumiture

 Conf.No.
 21423355

 Clients Name
 KBIS 2022 DISPLAY 1 A978

 Order No.
 FACTORY TO INSTALL

lated 10/20/202

AV 6055 RAL ash -A978-GP:M GB:554 STK:2077 SP:N SH:13 SF:973 SK:75 ARM:SA FEB:72 AP:G460
page: 10/12

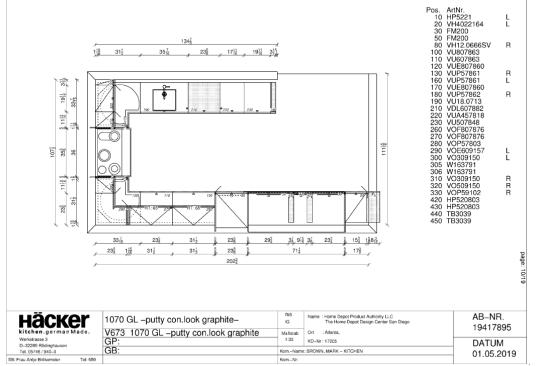
>Amendment 2< CONFIRMATION

	Pos.	Code-No.	Н	Qty	Description	Cg	Gross	Net
	640	SO1		1	Plinth panel			
					Oberfläche RAL-Ton: 6003 Olive green			
	/10				H: 5 1/8" W: 70 7/8" E 1200 E (47 1/4")			
	/20	SB171		1	Return plinth, depth x height D:658			
	120				depth: 658 mm (25 7/8")			
	/30	SB171		1	Return plinth, depth x height D:658			
					depth: 658 mm (25 7/8")			
Ш	/40				E 600 E (23 5/8*)			
	650	SO1		1	Plinth panel			
					Oberfläche RAL-Ton: 1013 Oyster white H: 5 1/8" W: 311"			
	/10	SB171		1	Return plinth, depth x height D:658			
					depth: 658 mm (25 7/8")			
11	/20				E 1800 E LAM(70 7/8")			
11	/30				LAM E 1100 E (43.5/16")			
	/40	SB171		1	Return plinth, depth x height D:658			
	150	00474			depth: 658 mm (25 7/8")			
	/50	SB171		1	Return plinth, depth x height D:658 depth: 658 mm (25 7/8")			
	/60				E 600 E (23 5/8")			
	/70	SB191		1	Return plinth, variable			
					depth: 1016 mm (40")			
	/80				E 2200 E (86 5/8")			
	/90	SB191		1	Return plinth, variable			
	/100				depth: 1016 mm (40") E 2200 E (86 5/8")			
Н		BP-KEHL	$\vdash$	1	Sundries - Channel handles			
11		BP034		4	Outside corner 270° for			
					channel handle L-shaped			
					Channel handle: 320 stainless steel col. brush-finished			
	/20 *	BP035		16	Fastening angle			
Н	967 *		$\vdash$	-	for channel handle			<u> </u>
	967 *	BP-LI-KEHL		1	Sundries - lighting profile Channel handle			
	/10 *	BP064		4	cable duct white, 500mm			
					for LED-Profile			
11	/20 *	BP070		4	Cap for LED profile			
					set (left/right)			
Н			$\square$	-	for profile with fixing			
	968	BP-ARM ARM-10035		1	Anti-slip-mat 1000mm Anti-slip-mat D:350			
	/10	10035		-	for drawers and pull-outs			
	/20	ARM-5056		6	500mm Anti-slip-mat D:560			
					for drawers and pull-outs			
	/30	ARM-5056		2	500mm Anti-slip-mat D:560			
		1011 5550			for drawers and pull-outs			
	/40	ARM-5556		3	550mm Anti-slip-mat D:560			
	/50	ARM-6056		6	for drawers and pull-outs 600mm Anti-slip-mat D:560			
	100				for drawers and pull-outs			
	/60	ARM-6056		10	600mm Anti-slip-mat D:560			
					for drawers and pull-outs			
	/70	ARM-6056		1	600mm Anti-slip-mat D:560			
Н			$\square$		for drawers and pull-outs			
	969 /10	BP-ARM2 ARM-10071		1	Anti-slip-mat 1000mm Anti-slip-mat D:710			
	/10	VISM-100/1		3	1000mm Anti-slip-mat D:710 for drawers and pull-outs			
_			_		par analitatia ana par-sata			

- You will find the **molding** (crown, toe-kick etc.) and **channel handle at the end of the confirmation**
- Sundries (start with 'BP') are also at the end of the confirmation. These parts don't have to be ordered, they automatically come with the order (such as cabinet feet, end caps for channel handle etc.)
- Accessories like cutlery trays are usually confirmed right after the cabinet that they are meant for

# Florplan

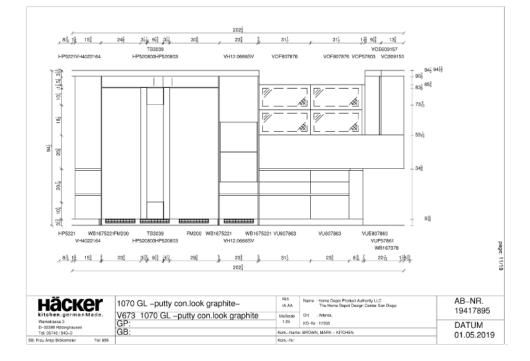




- The floorplan shows the position numbers
- The order of the position numbers is NOT random
- We usually confirm all items from left to right
- Starting with the base- and tall cabinets, then upper cabinets
- Accessories are not shown on the drawing

### Elevations





• The elevations show item codes and exact measurements for each individual cabinet



# **Open discussion & questions**





# Thank you for your attention

